







Enough space to move your business forward.

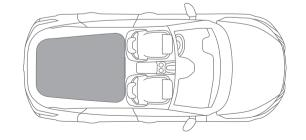
The MAGNITE MOVE Panel Van has all the space your business needs. With a load capacity of 690 ℓ , a payload of 250 kg, easy access points from the rear doors and boot, honeycomb partitioning and cargo netting to keep you and your goods safe, and a Hexa Grip layer finished floor in the load bay, it is designed for maximum practicality and convenience in the LCV market.





250 kg

690l Load capacity



1300 mm
Load bay depth

1160 mm Ave. load bay width






A business-first engine for more efficiency.

Move ahead with 53kW of power and 96Nm of torque from the highly efficient 1.0l engine. Together with the smooth 5-speed manual gearbox, you can expect to switch up a gear and get maximum city acceleration with minimal fuel consumption to get where you need to go.









You are making your mark in the business world, so look the part with details to admire from every angle, and act the part with smart and practical features as standard.

Unapologetically unique, and designed to break through the clutter, the MAGNITE MOVE projects confidence and success from every angle. Distinctive headlamps light the way, while an imposing front grille ensure you get noticed, for all the right reasons.

Add to this practical designs like whited-out, honeycomb partitioned, reinforced windows with contra vision for hiding your valuable goods, and sleek yet practical 16" steel wheels, and you've got a perfect blend of bold styling and practicality.








Comfort and convenience comes standard.

The MAGNITE MOVE boasts best in class 700mm front seat distancing, for more space and comfort. Then admire the attention to detail in the smart and practical storage compartments.







Safety features for total peace of mind.

A bump in the road cannot stop you, nor can water clogged streets. Be unstoppable, no matter where you go with a high ground clearance and safety features like ABS, EBD, HBA and dual airbags that ensure you are always protected and always in control.







Technical specs sheet



1758 mm



3995 mm

Body type

• 5-Door

Seating capacity

• 2

Engine, power, transmission

- Petrol BR10 999c, 3 Cylinders Engine
- 53kW @ 6250 rpm & 96 Nm @ 3500rpm
- 5,9I / 100km Combined Fuel Efficiency
- 5 Speed Manual Transmission

Interior and convenience

- Cloth Upholstery
- 3.5-inch Combination Meter
- 6 Speakers
- Steering Wheel Controls (Audiio + Tel)
- Auto Air-Conditioner
- Front & Rear Electric Windows
- Front 12V Power Socket

Exterior

- 16" Steel Wheels
- Black Coloured Bumpers
- Black Coloured Mirrors
- Electric Adjustable Mirrors
- Chrome Door Handles
- Halogen Headlamps
- Rear Roof Spoiler
- Drive Computer
- Roof Rails

Safety

- Dual Front Airbags
- ABS, EBD, HBA
- Rear Parking Sensors

Service and warranty

- Service Intervals (Enquire at the dealership)
- Warranty (Enquire at the dealership)

MODEL		1.0 Move 5MT
ENGINE		
Engine Displacement	СС	999
Number of Cylinders		3
Maximum Power	kW @ rpm	53 @ 6250
Maximum Torque	Nm @ rpm	96 @ 3500
Top Speed	km/h	150
Fuel Type		Petrol
Fuel Tank Capacity	l	40
Fuel Consumption: Combined	ℓ/100km	5,90
CO2 Emissions - Combined	g/km	140,15
Emissions Level		=
TRANSMISSION & DRIVE TRAIN		
Transmission		5-Speed Manual
Gear Ratio	1st	4,091
	2nd	2,263
	3rd	1,393
	4th	1,081
	5th	0,791
	Reverse	3,550
	Final Drive	4,920
Driven Wheels		2WD
CHASSIS		
Suspension Front		MacPherson Strut with Lower Transverse Link
Suspension Rear		Twin Tube Telescopic Shock Absorber
Stabilizer Bar		Standard
WEIGHTS & DIMENSIONS		
Gross Vehicle Mass (GVM)	kg	1397
Overall Length	mm	
		3995
Overall Width Without Mirrors	mm	3995 1758
Overall Width Without Mirrors Overall Height (Unladen)		
	mm	1758
Overall Height (Unladen)	mm	1758 1571
Overall Height (Unladen) Wheelbase	mm mm	1758 1571 2500
Overall Height (Unladen) Wheelbase Track (Tread): Front / Rear	mm mm mm	1758 1571 2500 1536/1535
Overall Height (Unladen) Wheelbase Track (Tread): Front / Rear Overhang: Front / Rear	mm mm mm	1758 1571 2500 1536/1535 787/707
Overall Height (Unladen) Wheelbase Track (Tread): Front / Rear Overhang: Front / Rear Ground Clearance	mm mm mm mm	1758 1571 2500 1536/1535 787/707 205
Overall Height (Unladen) Wheelbase Track (Tread): Front / Rear Overhang: Front / Rear Ground Clearance Turning Radius (Curb To Curb)	mm mm mm mm mm	1758 1571 2500 1536/1535 787/707 205
Overall Height (Unladen) Wheelbase Track (Tread): Front / Rear Overhang: Front / Rear Ground Clearance Turning Radius (Curb To Curb) Maximum Roof Load	mm mm mm mm mm mm	1758 1571 2500 1536/1535 787/707 205 5
Overall Height (Unladen) Wheelbase Track (Tread): Front / Rear Overhang: Front / Rear Ground Clearance Turning Radius (Curb To Curb) Maximum Roof Load Payload	mm mm mm mm mm mm	1758 1571 2500 1536/1535 787/707 205 5
Overall Height (Unladen) Wheelbase Track (Tread): Front / Rear Overhang: Front / Rear Ground Clearance Turning Radius (Curb To Curb) Maximum Roof Load Payload WHEELS & TYRES	mm mm mm mm mm mm	1758 1571 2500 1536/1535 787/707 205 5 50 250
Overall Height (Unladen) Wheelbase Track (Tread): Front / Rear Overhang: Front / Rear Ground Clearance Turning Radius (Curb To Curb) Maximum Roof Load Payload WHEELS & TYRES Wheel Size & Type	mm mm mm mm mm mm	1758 1571 2500 1536/1535 787/707 205 5 50 250

EXTERIOR	
Front & Rear Bumper: Body Colour	Standard
Exterior Door Mirror	Black
Electric Adjustable Door Mirror	Standard
Exterior Door Handle	Chrome
Headlamp Type	Halogen
Headlight Levelizer System	Manual
Front Wiper	Variable Intermittent
Rear Wiper	Standard
Rear Roof Spoiler	Standard
COMFORT AND CONVENIENCE	
Seat Upholstery	Cloth
Manual 2-Way Driver Seat Adjustment	Standard
	Standard
Manual 2-Way Passenger Seat Adjustment 3.5-inch Combination Meter	Standard
	Standard
Manual Anti-Dazzle Rear View Mirror Outside Thermometer	Standard
	Urethane
Steering Wheel Material	
Shift Lever	Urethane
Electric Power Steering (EPS)	Standard
Manual Tilt Steering Wheel Adjustment	Standard
Front & Rear Electric Windows	Standard
Remote Central Locking	Standard
Audio System	With Pre-Wiring
Number of Speakers	6
Steering Wheel Controls	Standard
Front Cup Holder	Standard
Air-Conditioner	Auto
12V Power Socket	Front Centre Console
SAFETY AND SECURITY	1
Dual Front Airbags	Standard
3 Point Driver Seat Belts with Pretensioner & Load limiter	Standard
3 Point Passenger Seat Belts with Pretensioner & Load limiter	Standard
Anti-Lock Braking System (ABS)	Standard
Electronic Brake-Force Distribution (EBD)	Standard
Hydraulic Brake Assist (HBA)	Standard
Vehicle Dynamic Control (VDC)	Standard
Hill Start Assist (HSA)	Standard
Approach Unlock + Walk Away Lock	Standard
Hook & Net for Cargo	Standard
Immobiliser + Alarm	Standard
Rear Parking Sensors	Standard
Fire Extinguisher	Standard

Legal notice: Every effort has been made to ensure that the contents of this brochure is correct at the time of going to print (December 2024). This brochure may be produced featuring prototype or accessorised vehicles exhibited at motor shows and in accordance with the company's policy of continuously improving its products. Nissan South Africa reserves the right to change the specifications, and the vehicles described and shown in this brochure at any time. Nissan dealers will be informed of any such modifications as quickly as possible. Please check with your local Nissan dealer to receive the most up-to-date information. Due to the limitations of the printing process used, the colours shown in this brochure may differ slightly from the actual colours of the paint and interior trim material used. All rights reserved. Reproduction in whole or part of this brochure without the written permission from Nissan is forbidden.

Features and specifications are subject to change depending on market and grade. Please consult your local Nissan Dealership for more information.

16